


DISPATCH DATA FOR THE YEAR OF 2020



William F. Rowan Director

DATA COMPILED BY: James Gum, Operations

ANY QUESTIONS PERTAINING TO THIS DATA SHOULD BE DIRECTED TO:

> LEWIS-GILMER E-911 201 ORCHARD ST WESTON, WV 26452 PHONE: (304)269-8241 FAX: (304)269-8203

TABLE OF CONTENTS

PAGE NUMBER	CONTENTS
1	COVER PAGE
2	SOURCES AND ADDRESS
3	TABLE OF CONTENTS
4	TABLE OF CONTENTS, (CONTINUED)
5, 6	HISTORY AND STATISTICS
7	AGENCY LIST
8	AGENCY LIST (CONTINUED)
9	TOTAL DISPATCHES BY LEWIS-GILMER E-911
10	AVERAGE DISPATCHES FOR YEAR 2020 LISTED PER MONTH
11	TOTAL LAW-ENFORCEMENT DISPATCHES FOR YEARs 2016, 2017, 2018, 2019 and 2020
12	LAW -ENFORCEMENT CALLS BROKEN DOWN BY AGENCY FOR LEWIS AND GILMER COUNTYS
13	TELETYPE USAGE FOR THE YEAR
14	TELETYPE USAGE BY AGENCY
15	DISPATCHES FOR EMERGENCY SQUADS
16	EMERGENCY SQUADS BROKEN DOWN BY COUNTY
17	DISPATCHES FOR FIRE DEPARTMENTS
18	DISPATCHES FOR FIRE DEPARTMENT, BROKEN DOWN INTO COMPANIES FOR 2020

TABLE OF CONTENTS CONTINUED

19	LIST OF LEWIS COUNTY DISPATCHES BROKEN DOWN INTO LAW, EMS, FIRE, AND OTHER AGENCIES, FOR 2020
20	LIST OF WRECKERS DISPATCHED
21	911 CALLS RECEIVED FOR YEAR 2020
22	10-DIGIT CALLS RECEIVED FOR YEAR 2020
23	COMPARISON OF CALLS RECEIVED 911 AND 10-DIGIT
24	COMPARISON OF CALLS RECEIVED TO CALLS DISPATCHED FOR THE YEAR OF 2020
25	TOTAL OF CALLS DISPATCHED FOR LEWIS AND GILMER COUNTY
26	LIST OF ANIMAL CONTROL CALLS TAKEN FOR THE YEAR OF 2020
27	ANIMAL CONTROL CALLS BROKEN DOWN BY COUNTYS
28,29	YEARLY TOTALS FOR ALL AGENCIES
30	LEWIS COUNTY TELETYPE TOTALS
31	GILMER COUNTY TELETYPE TOTALS

* ALL DATA WILL REFLECT LEWIS AND GILMER COUNTIES COLLECTIVELY, UNLESS SPECIFIED OTHER WISE. PERCENTAGES WILL BE USED AT TIMES TO HELP SHOW CORRELATION AND TRENDING; THIS WILL STATISTICALLY PREDICT FUTURE WORK LOADS.

LEWIS-GILMER E-911 COMMUNICATIONS CENTER HISTORY AND STATISTICS

LEWIS COUNTY E-911 STARTED ANSWERING CALLS ON JUNE 1991

LEWIS COUNTY E-911 STARTED WITH 4-FULL TIME AND 4-PART TIME PERSONNEL AND ONE DIRECTOR

LEWIS COUNTY E-911 NOW HAVE 6-FULL TIME AND 8-PART TIME POSITIONS AND ONE DIRECTOR

LEWIS COUNTY E-911 STARTED TELETYPE SERVICE ON NOVEMBER 1993

LEWIS COUNTY E-911 STARTED DISPATCH SERVICE FOR GILMER COUNTY ON JULY 1994

LEWIS COUNTY E-911 STARTED ANSWERING E-911 CALLS FOR GILMER COUNTY FEBRUARY 14th 1995

LEWIS COUNTY E-911 WENT TO 8-FULL TIME AND 4 PART TIME POSITIONS AND ONE DIRECTOR

LEWIS COUNTY E-911 WENT TO 10-FULL TIME AND 2 PART TIME POSITIONS AND ONE DIRECTOR

LEWIS COUNTY E-911 WENT TO COMPUTER AIDED DISPATCHING AND MAPPING SEPTEMBER 2004

LEWIS COUNTY E-911 PURCHASED NEW PHONE, RADIO, COMPUTER AIDED DISPATCHING SYSTEM AND NEW FURNITURE DECEMBER 2007

LEWIS COUNTY E-911'S NAME WAS CHANGED TO LEWIS-GILMER E-911 BY THE LEWIS COUNTY COMMISSION AND MADE EFFECTIVE JULY 1, 2008

LEWIS-GILMER E-911 HIRED ADDITIONAL PERSONAL TO STAFF THE CENTER WITH 3 DISPATCHERS PER SHIFT

LEWIS-GIMER E-911 ADDED ADDITIONAL MONITORS TO HANDLE SECURITY CAMERA'S, MAPPING AND ADDRESSING INFORMATION, AND ADDITIONAL COMPUTER SOFTWARE 2010-2011 LEWIS-GILMER E-911 INSTALL NEW TRUNKED DIGITAL RADIOS TO MONITOR AND OPERATE ON THE STATE INTEROPERABLE RADIO NETWORK (SIRN). BEGAN PROGRAMMING RADIOS AGENCY BY AGENCY. 2014

LEWIS-GILMER E-911 UPGRADED THE RECORDER TO RECORD THE NEW DIGITAL RADIOS AND ADD ADDITIONAL CHANNELS FOR THE FUTURE. 2014

LEWIS-GILMER E-911 UPGRADED COMPUTERS IN CENTER AND ADDED A WEATHER MONITOR IN THE RADIO ROOM TO MONTITOR CURRUNT WEATHER CONDITIONS AND APPROACHING STORMS. 2014 LEWIS-GILMER E-911 RECEIVED A 340 FOOT TOWER FROM A GRANT WAS INSTALLED ON HILL BEHIND CENTER IN 2014, SHOULD BE OPERATIONAL EARLY 2015

LEWIS GILMER E-911 COMPLETED AN UPGRADE TO OUR COMPUTER AIDED DISPATCH IN 2015

LEWIS-GILMER E-911 ADDED A 2ND WEAPONS TERMINAL TO ACCESS NCIC AND CRIMINAL HISTORY IN DECEMBER 2015

LEWIS-GILMER E-911 INSTALLED NEW ANTENNA'S AND HARDLINE TO THE NEW TOWER AND TRANSFERRED RADIO EQUIPMENT TO THE NEW BUILDING. WHICH HAS INCREASED THE RANGE OF THE DEPARTMENTS RADIO'S. WE ARE CURRENTLY IN THE PROCESS OF INSTALLING NEW ELCTRICAL AND COMMUNICATION SERVICE TO THE NEW BUILDING TO INCREASE OUR CAPABILITIES WITH BOTH COUNTIES. DECEMBER 2016

LEWIS-GILMER E-911 CENTER IN COOPERATION WITH THE JUDICIAL COURT SYSTEM WE ARE NOW MONITORING THE SECURITY CAMERA'S AT THE LEWIS COUNTY JUDICIAL ANNEX.

AUGUST OF 2017 THE LEWIS-GILMER E-911 HAD A NEW PHONE SYSTEM INSTALLED BY FRONTIER WHICH ALSO CONNECTED WITH LEWIS COUNTY COURTHOUSE AND LEWIS EMS.

ALPHABETICAL LISTING OF AGENCIES THAT ARE DISPATCHED OR CONTACTED DURING A CALL

ALARM SYSTEMS FIRE DEPARTMENT, JACKSON MILL FIRE DEPARTMENT. JANE LEW FIRE DEPARTMENT, MID-WAY (VADIS) FIRE DEPARTMENT, PRICETOWN FIRE DEPARTMENT, WALKERSVILLE FIRE DEPARTMENT, WESTON FIRE DEPARTMENTS, GILMER GILMER COUNTY HOME HEALTH GILMER (DOH) GILMER COUNTY AMBULANCE GILMER COUNTY BOARD OF EDUCATION GILMER COUNTY DEPARTMENT OF HEALTH & HUMAN RESOURCES GILMER COUNTY DEPARTMENT OF NATURAL RESOURCES (DNR-LAW) GILMER COUNTY DEPARTMENT OF PUBLIC SAFETY (DPS) GILMER COUNTY DOG-CATCHER GILMER COUNTY MAGISTRATE OFFICE GILMER COUNTY OFFICE OF EMERGENCY SERVICES GILMER COUNTY SHERIFF'S OFFICE GLENVILLE POLICE DEPARTMENT GLENVILLE STATE COLLEGE CAMPUS POLICE GLENVILLE STREET DEPARTMENT HOPE INCORPORATED (LEWIS) HOPE INCORPORATED (GILMER) LEWIS (DOH) LEWIS COUNTY ADULT PROBATION OFFICE LEWIS COUNTY AMBULANCE LEWIS COUNTY ANIMAL CONTROL LEWIS COUNTY COURTESY PATROL

ALPHABETICAL LISTING OF AGENCIES THAT ARE DISPATCHED OR CONTACTED DURING A CALL

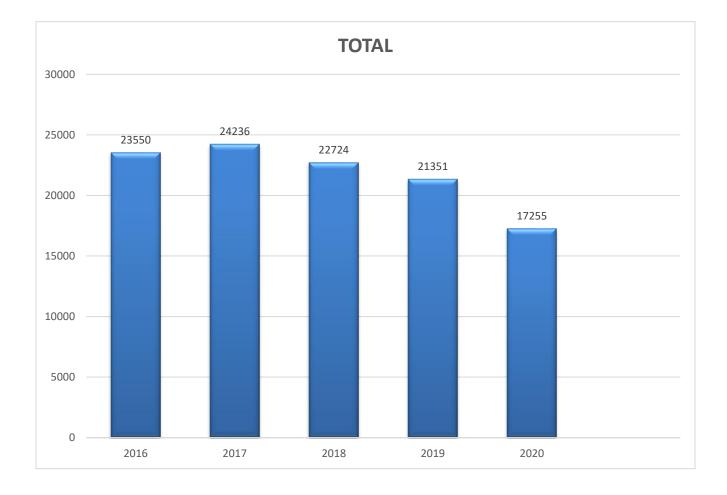
CONTINUED

LEWIS COUNTY BOARD OF EDUCATION (BUS-RADIO) LEWIS COUNTY DAY REPORTING CENTER LEWIS COUNTY DEPARTMENT OF HEALTH & HUMAN RESOURCES LEWIS COUNTY DEPARTMENT OF NATURAL RESOURCES (DNR-FORRESTRY) LEWIS COUNTY DEPARTMENT OF NATURAL RESOURCES (DNR-LAW) LEWIS COUNTY DEPARTMENT OF PUBLIC SAFETY (DPS) LEWIS COUNTY HEALTH DEPARTMENT LEWIS COUNTY HOME CONFINEMENT LEWIS COUNTY JUVENILE PROBATION OFFICE; ANGIE MULLENS LEWIS COUNTY MAGISTRATE OFFICE LEWIS COUNTY SHERIFF'S OFFICE LEWIS COUNTY OFFICE OF EMERGENCY MANAGEMENT NATIONAL WEATHER SERVICE SHARPE HOSPITAL SUMMIT CENTER GILMER SUMMIT CENTER LEWIS STONEWALL JACKSON STATE PARK WESTON POLICE DEPARTMENT WESTON STREET DEPARTMENT WRECKER: GLENVILLE AUTO AND WRECKER SERVICE WRECKER: HITT'S WRECKER SERVICE WRECKER: LIPPS WRECKER SERVICE WRECKER: PICKENS WRECKER SERVICE WRECKER: A&S (Lewis) WRECKER SERVICE WRECKER: QUALITY AUTOMOTIVE WRECKER: TOLANDS AUTO AND TOWING WRECKER: A&S RECOVERY WRECKER: VALLEY CHAPEL TOWING

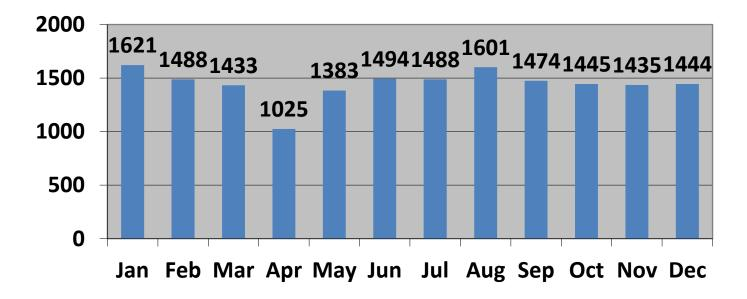
TOTAL DISPATCHES

BY YEAR

2016, 2017, 2018, 2019 AND 2020



TOTAL DISPATCHES PER MONTH FROM THE YEAR OF 2020

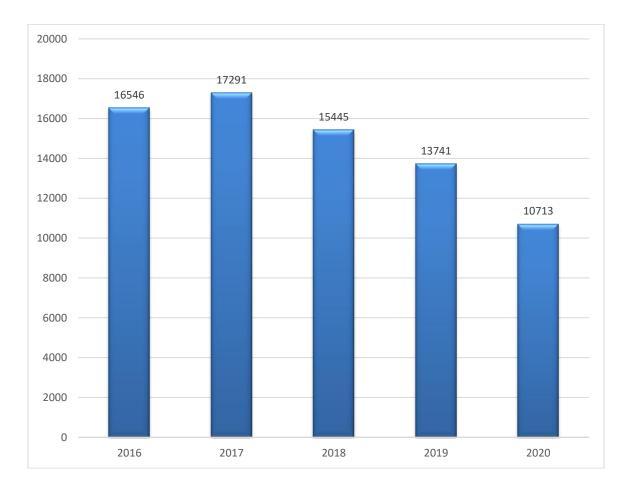


INCIDENTS

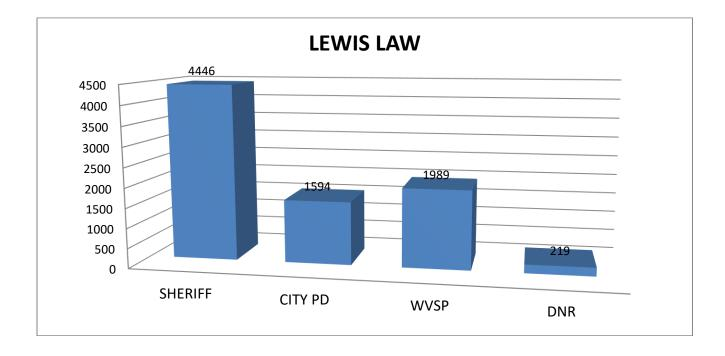
* THIS INFORMATION IS TO INDICATE THE MONTHS WITH THE MOST CALLS DISPATCHED

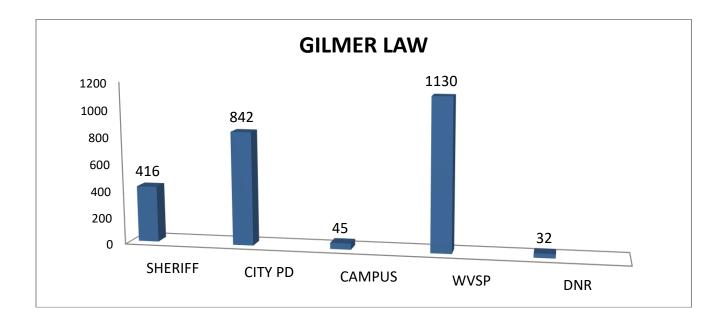
DISPATCHES FOR LAW-ENFORCEMENT

BY YEAR FOR YEARS 2016, 2017, 2018, 2019 AND 2020



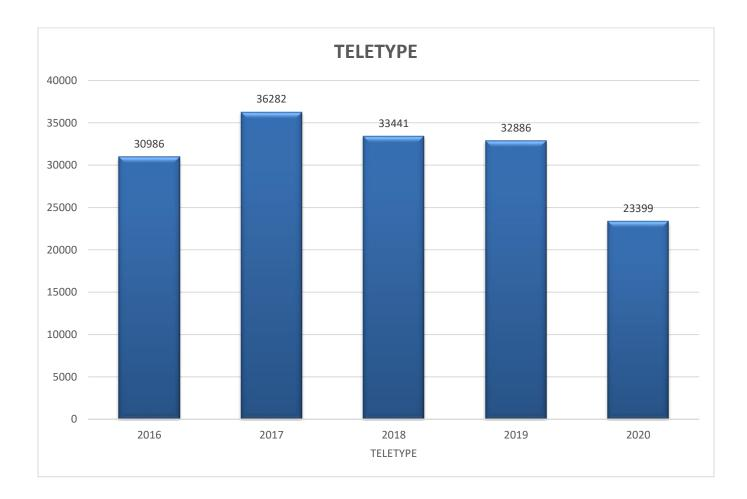
LAW-ENFORCEMENT CALLS BROKEN DOWN FOR 2020



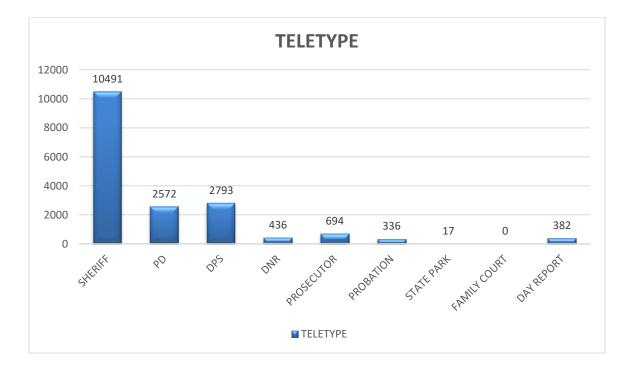


LISTING OF TELETYPE USAGE

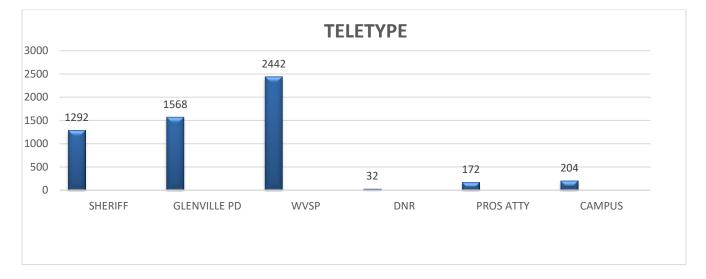
BY YEAR FOR THE YEAR 2016, 2017, 2018, 2019 AND 2020



LISTING OF TELETYPE USAGE BY AGENCY 2020 LEWIS COUNTY

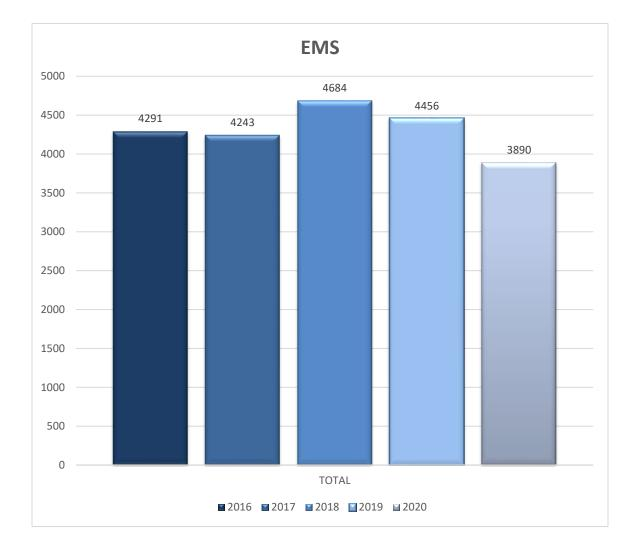


GILMER



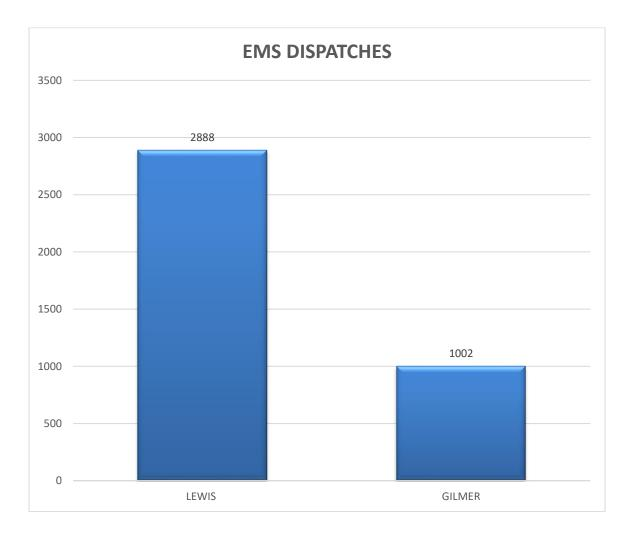
DISPATCHES FOR EMERGENCY SQUADS

BY YEAR FOR YEAR OF 2016, 2017, 2018, 2019 AND 2020



DISPATCHES FOR EMERGENCY SQUADS

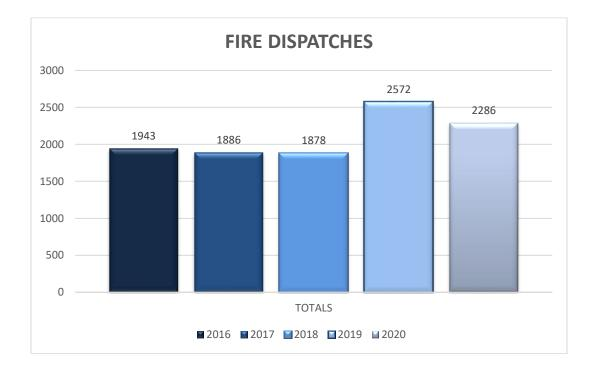
YEAR 2020



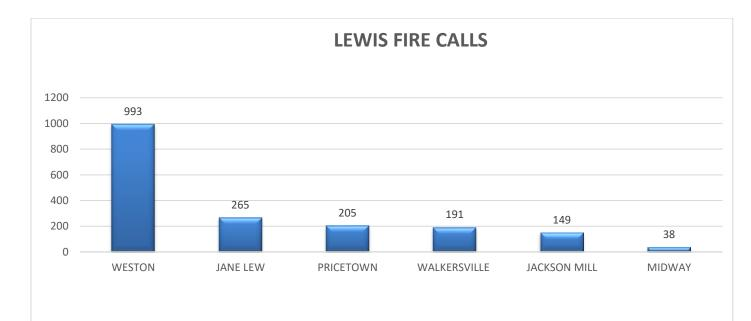
DISPATCHES FOR FIRE DEPARTMENTS

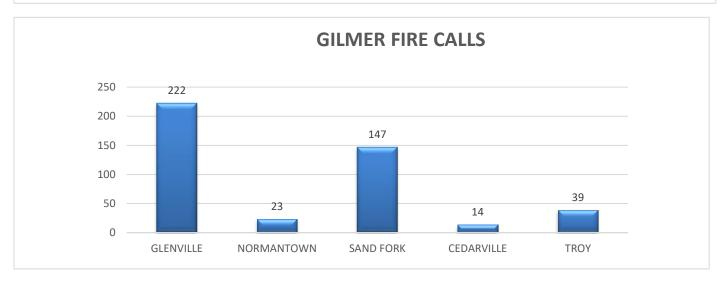
BY YEAR

FOR YEAR OF 2016, 2017, 2018, 2019 and 2020

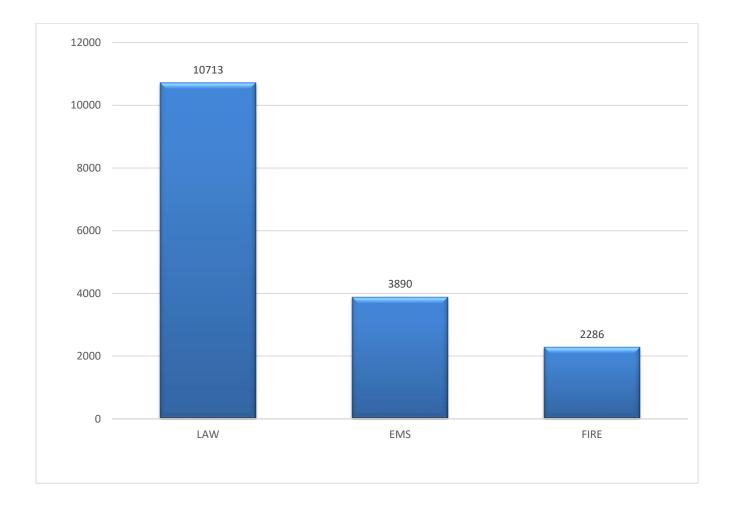


FIRE CALLS BROKEN DOWN BY COMPANYS FOR 2020



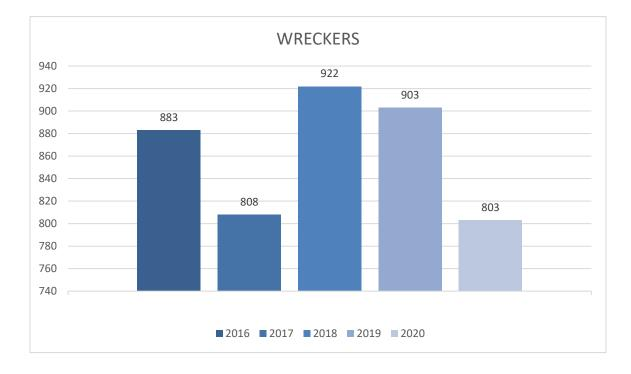


LIST OF DISPATCHES FOR LAW-ENFORCEMENT, FIRE, AND EMS FOR 2020



LISTING OF WRECKERS DISPATCHED

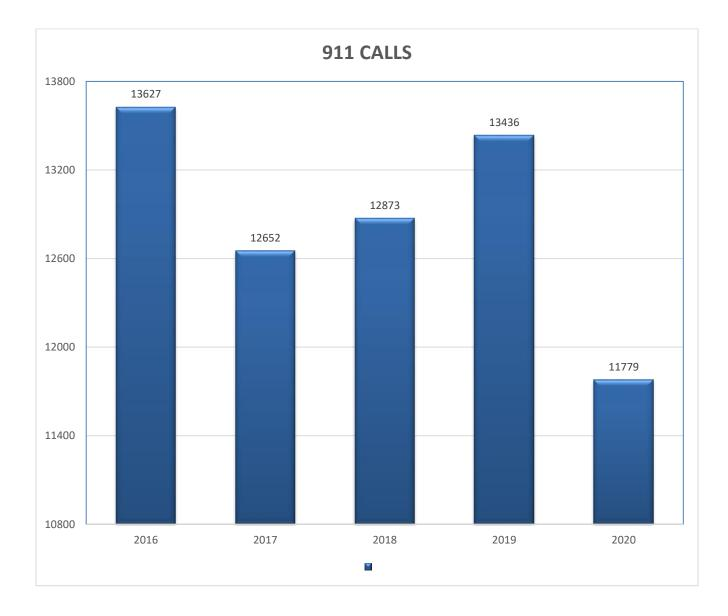
BY YEAR FOR THE YEAR OF 2016, 2017, 2018, 2019 and 2020



*THIS INCLUDES ALL CALLS FOR WRECKERS IN BOTH LEWIS AND GILMER COUNTIES

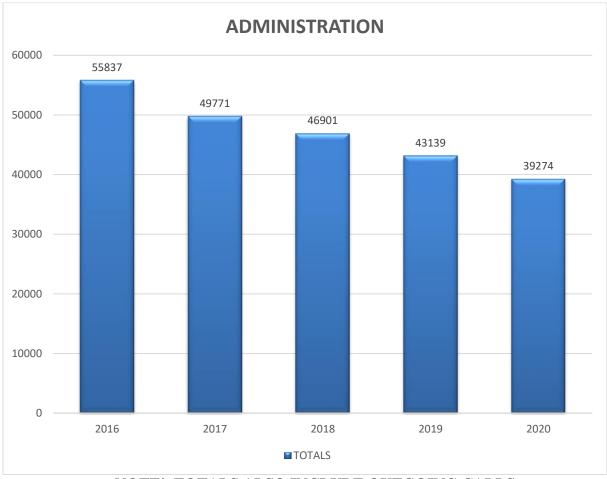
911 CALLS RECEIVED

BY YEAR FOR YEAR 2016, 2017, 2018, 2019 and 2020



10-DIGIT CALLS

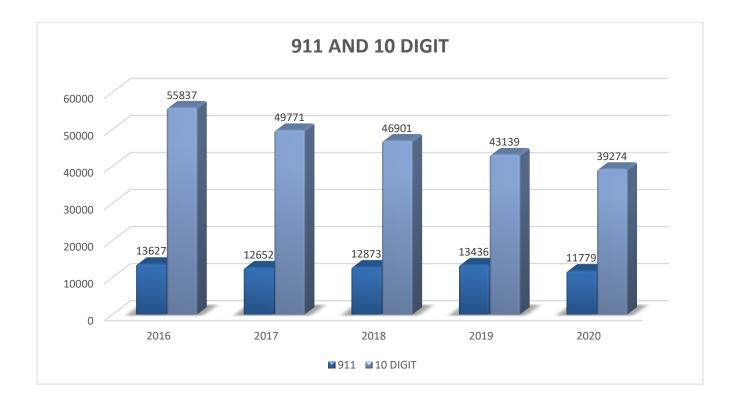
BY YEAR FOR 2016, 2017, 2018, 2019 and 2020



NOTE! TOTALS ALSO INCLUDE OUTGOING CALLS

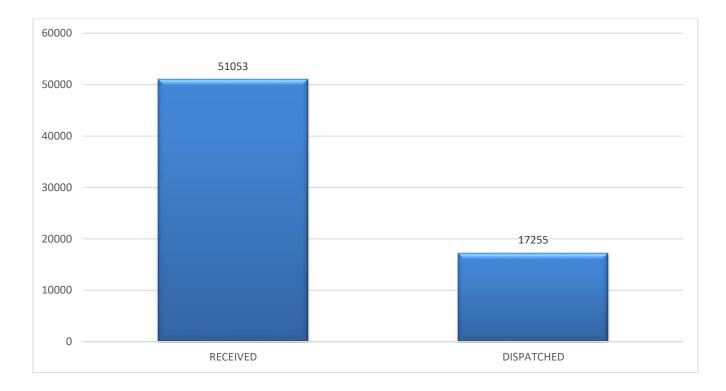
COMPARISION OF CALLS RECEIVED 911 AND 10-DIGIT

BY YEAR FOR YEAR 2016, 2017, 2018, 2019 and 2020



NOTE! TOTALS ALSO INCLUDE OUTGOING CALLS

COMPARISON OF CALLS RECEIVED TO CALLS DISPATCHED FOR THE YEAR OF 2020



DIFFERENCE BETWEEN THE TOTAL CALLS RECEIVED AND THE TOTAL DISPATCHES CAN BE ATTRIBUTED TO:

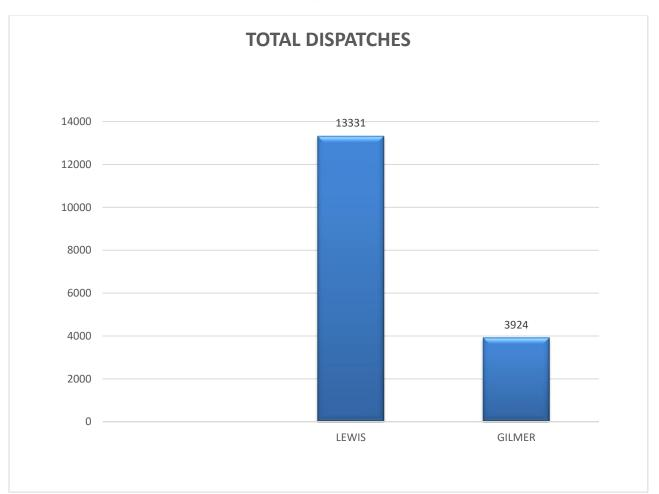
1) MULTIPLE OR DUPLICATE CALLS ON THE SAME INCIDENT

2) CALLS SEEKING INFORMATION

3) CALLS ON 10-DIGIT LINES TRANSFERRED TO OUTSIDE AGENCIES

4) 10-DIGIT CALLS TRANSFERRED TO AN AGENCY FOR NON-EMERGENCY COMMUNICATIONS

CALLS DISPATCHED TO LEWIS COUNTY & GILMER COUNTY

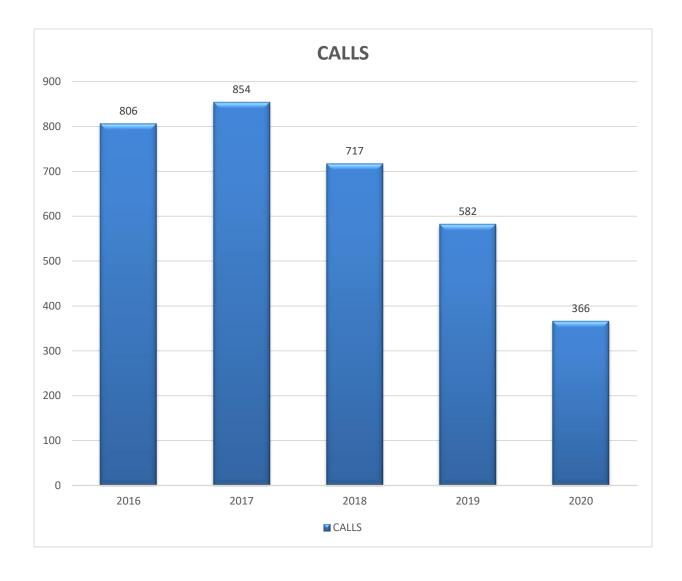


For The year 2020

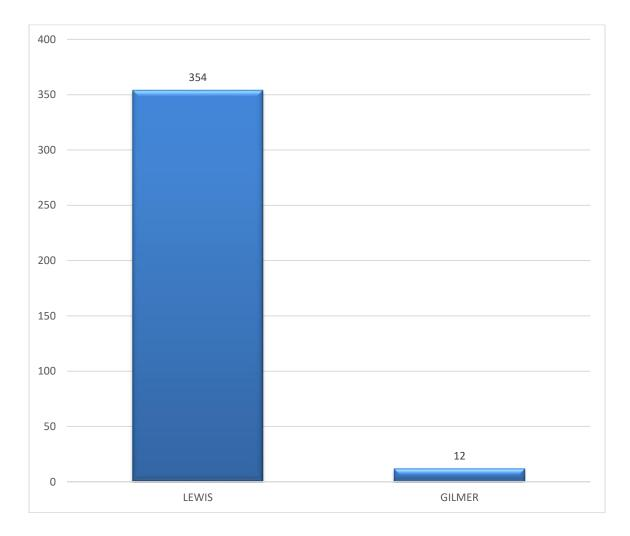
ANIMAL CONTROL CALLS TAKEN

BY YEAR

FOR THE YEAR OF 2016, 2017, 2018, 2019 and 2020



LEWIS-GILMER E-911 COMMUNICATIONS CENTER ANIMAL CONTROL CALLS TAKEN FOR 2020 BROKE DOWN FOR LEWIS AND GILMER



LEWIS-GILMER E-911 YEARLY TOTALS

CAD															
#	DATE	2020	JAN	FEB	MAR	APR	MAY	JUN	JUL	AUG	SEPT	OCT	NOV	DEC	TOTALS
	LEWIS	COUNTY													
15	LEWIS	SHERIFF	465	458	430	230	379	404	349	417	287	319	390	318	4446
10	WESTO	N PD	177	132	158	94	116	153	108	103	163	134	134	122	1594
250	LEWIS I	DPS	160	156	162	113	174	199	186	226	188	167	129	129	1989
230	LEWIS I	DNR	13	16	13	10	23	25	26	27	13	18	14	21	219
208	LEWIS I	EMS	281	221	218	181	207	227	276	227	246	271	256	277	2888
201	WESTO	N FD	101	59	66	71	84	72	107	72	88	99	84	90	993
202	JANE LI	EW FD	19	21	19	13	21	25	33	22	25	22	20	25	265
203	PRICET	OWN FD	18	11	18	7	19	11	24	20	12	20	22	23	205
204	WALKE	RSVILLE FD	10	18	12	8	25	9	17	11	19	24	23	15	191
205	JACKSC	ON MILL FD	14	13	7	6	12	10	11	13	17	9	13	24	149
206	MIDWA	Y FD	1	4	4	1	4	3	4	7	4	3	1	2	38
	ANII	MAL CONTROL	49			34	31	50		32	36	40	40	42	354
	DO	GS PICKED UP	9			4	0	0		12	8	10	8	12	63
	OTHE	RS PICKED UP	0			0	0	0		1	0	6	0	6	13
														Total	13331

	GILMER COUNTY													
104	GILMER SHERIFF	31	37	43	23	25	36	36	37	32	43	38	35	416
102	GLENVILLE PD	69	90	50	28	65	59	62	121	74	46	53	125	842
103	CAMPUS PD	6	14	6	0	0	0	1	2	5	4	6	1	45
150	GILMER DPS	105	107	84	62	79	96	127	111	111	92	81	75	1130
130	GILMER DNR	2	2	0	1	2	5	3	4	5	1	6	1	32
175	GILMER EMS	64	87	99	75	74	77	84	99	102	90	81	70	1002
101	GLENVILLE FD	16	18	23	34	22	13	16	16	18	13	19	14	222
105	NORMANTOWN FD	1	3	3	4	2	1	3	2	0	1	0	3	23
106	SAND FORK FD	8	15	12	21	12	9	12	11	14	8	14	11	147
107	CEDARVILLE FD	0	2	2	4	2	2	0	1	1	0	0	0	14
108	TROY FD	2	3	3	1	4	6	2	6	5	4	2	1	39
	ANIMAL CONTROL	0	1	1	0	1	2	1	1	1	1	1	2	12
													Total	3924
	Total by Month	1621	1488	1433	1025	1383	1494	1488	1601	1474	1445	1435	1444	

DATE 2020	JAN	FEB	MAR	APR	MAY	JUN	JUL	AUG	SEPT	OCT	NOV	DEC	TOTALS

PICKENS COUNTY	5	3	6	3	3	4	4	6	5	6	4	5	54
PICKENS OWNER	4	2	4	6	5	3	6	3	3	4	9	4	53
PICKENS SERVICE	1	1	1	1	1	1	1	1	1	1	2	1	13
PICKENS TOTAL	10	6	11	10	9	8	11	10	9	11	15	10	120
M & J COUNTY	5	3	7	2	4	4	4	6	6	6	4	5	56
M & J OWNER	2	2	1	2	3	5	4	7	3	10	7	4	50
M & J SERVICE	1	2	0	1	1	1	2	0	1	0	2	1	12
M & J LARGE	0	3	2	0	1	0	5	0	2	0	1	0	14
M & J TOTAL	8	10	10	5	9	10	15	13	12	16	14	10	132
HITT'S COUNTY	5	3	6	3	3	5	4	6	5	6	4	5	55
HITT'S OWNER	5	2	0	2	3	3	3	0	3	5	. 1	2	29
HITT'S SERVICE	1	1	1	1	1	1	1	1	1	0	2	0	11
HITT'S TOTAL	11	6	7	6	7	9	8	7	9	11	7	7	95
		~		<u>^</u>		A	4	F	-		^		
LIPP'S COUNTY	5	3	7	3	3	4	4	5	6	6	3	6	55
LIPP'S OWNER	1	3	1	2	1	3	4	1	1	2	1	3	23
LIPP'S SERVICE	1	2	0	1	1	2	1	1	1	1	3	0	14
LIPP'S LARGE	0	3	0	1	0	0	5	1	0	1	0	0	11
LIPP'S TOTAL	7	11	8	7	5	9	14	8	8	10	7	9	103
QUALITY COUNTY	5	3	6	3	3	5	4	6	5	6	3	6	55
QUALITY OWNER	2	0	1	0	2	0	4	2	0	4	0	1	16
QUALITY SERVICE	1	1	0	0	1	1	1	0	2	0	2	1	10
QUALITY TOTAL	8	4	7	3	6	6	9	8	7	10	5	8	81
TOLANDS COUNTY	5	3	6	3	3	5	5	6	5	6	4	6	57
TOLANDS OWNER	1	0	2	0	0	0	1	1	0	1	3	0	9
TOLANDS SERVICE	2	1	1	0	2	1	. 1	0	1	1	2	1	13
TOLANDS TOTAL	8	4	9	3	5	6	7	7	6	8	9	7	79
VALLEYCHAPEL COUNTY	5	3	6	3	3	4	4	6	5	6	3	6	54
VALLEY CHAPEL OWNER	0	1	0	0	0	0	1	2	2	1	0	1	8
VALLEY CHAPEL SERVICE	2	1	0	1	2	0	1	1	1	1	2	1	13
VALLEY CHAPEL TOTAL	7	5	6	4	5	4	6	9	8	8	5	8	75
GILMER COUNTY													
GLEN- AUTO COUNTY	0	1	1	1	1	2	2	2	1	3	1	3	18
GLEN- AUTO OWNERS	8	5	4	4	3	1	7	6	1	7	5	5	56
GLEN- AUTO SERVICE	1	0	0	0	1	0	1	1	0	0	0		5
GLEN- AUTO TOTALS	9	6	5	5	5	3	10	9	2	10	6	9	79
A and S COUNTY	1	1	1	1	1	1	2	2	1	2	0	3	16
A and S OWNERS	3	1	0	2	0	3		4	3	 1	1	0	10
A and S SERVICE	0	1	0	2	0	3 1	0	4	<u> </u>	0	0	-	3
A and S SERVICE		1	0	0		0	0	0	0	0	0	-	
	0	4				5	3		5	3		3	20
A and S TOTAL	4	4	1	3	1	5	3	6	5	3	1	3	39

2020	LE	NIS-GIL			TELET									
LEWIS		-	FEB.											TOTAL
COUNTY	10-27	433	379	352	157	304	372	383	398	177	251	384	290	3880
	10-28	407	419	286	121	300	334	278	326	143	187	333	242	3376
	III & CIB	211	180	147	127	126	186	290	226	197	177	98	146	2111
	OTHER	41	22	35	35	17	35	49	52	85	40	52	46	509
	DVP	53	60	59	27	43	71	70	64	25	38	67	38	615
CITY	10-27	132	114	89	49	47	107	59	105	163	149	107	90	1211
	10-28	104	66	77	19	59	71	68	82	125	88	102	70	931
	III & CIB	14	12	6	12	6	0	20	21	24	21	15	18	169
	OTHER	15	17	6	7	1	13	21	3	34	12	7	10	146
	DVP	11	9	10	4	6	17	6	10	12	16	7	7	115
STATE	10-27	163	126	95	51	80	135	110	196	148	108	75	58	1345
	10-28	107	90	68	40	67	64	68	102	81	64	53	29	833
	III & CIB	57	37	34	8	17	37	24	43	22	24	29	28	360
	OTHER	18	6	1	1	3	3	8	2	15	5	5	1	68
	DVP	16	21	2	9	10	20	21	15	25	23	19	6	187
DNR	10-27	18	17	9	9	7	16	33	28	19	12	17	8	193
	10-28	21	8	5	8	8	6	12	16	6	5	14	5	133
	III & CIB	6	0	1	13	0	15	13	4	7	0	5	0	64
	OTHER	2	0	0	0	0	0	0	0	2	0	0	0	4
	DVP	4	6	5	5	1	7	11	4	9	4	1	4	61
PROSECUTOR	10-27	22	14	10	4	3	13	17	17	5	20	9	4	138
	10-28	0	0	1	0	0	0	0	0	0	0	0	0	1
	III & CIB	95	36	41	25	18	47	70	62	49	58	40	14	555
	OTHER	0	0	0	0	0	0	0	0	0	0	0	0	0
	DVP	0	0	0	0	0	0	0	0	0	0	0	0	0
PROBATION	10-27	6	3	5	1	1	5	9	2	14	12	1	3	62
	10-28	1	0	0	0	0	0	0	2	0	0	0	0	3
	III & CIB	21	13	15	3	0	24	20	8	47	38	0	10	199
	OTHER	4	7	8	6	13	12	0	1	13	0	0	0	64
	DVP	0	6	2	0	0	0	0	0	0	0	0	0	8
SWJS PARK	10-27	0	0	4	0	2	0	0		0	0	0	0	8
	10-28	0	0	0	0	0	0	0	2	1	0	1	0	
	III & CIB	0	0	3	0	0	0	0	0	0	0	0	0	
	OTHER	0	0	0	0	2	0	0	0	0	0	0	0	2
	DVP	0	0	0	0	0	0	0	0	0	0	0	0	0
FAMILY COURT	III & CIB	0	0	0	0	0	0	0	0	0	0	0	0	0
DAY REPORT	10-27	16	4	8	6	3	7	8	3	17	0	0	0	72
	10-28	0	0	0	0	0	0	0	0	0	0	-	-	
	III & CIB	27	4	11	10	3	5	9	-	22	-	-		
	OTHER	57	14	22	17	13	14	10	-		-			
	DVP	0	0	0	0	0	0	0		0	-			
		- J	3	5	5	5		5	J	-	-	NSACT	-	17721

2020) LEW	IS-GIL	MER E	-911 T	ELET	PE F	REPOR	Γ						
GILMER		JAN.	FEB.	MAR.	APR.	MAY.	JUN.	JULY.	AUG.	SEP.	OCT.	NOV.	DEC.	TOTAL
COUNTY	10-27	37	35	29	5	6	20	45	36	33	38	19	44	347
	10-28	29	22	21	6			17	15			20	22	242
	III & CIB	55	65	39	4			49	30	82	111	53	91	634
	OTHER	0		0	0			0		11	9		25	50
	DVP/WAR	2	2	1	0		0	2	3	3			4	19
CITY	10-27	58	77	30	18	38	51	43	132	62	48	43	138	738
	10-28	44	64	16	7	31	30	39	128	72	48	42	127	648
	III & CIB	16	10	13	3	11	8	13	16	4	10	2	13	119
	OTHER	3	0	6	2	0	0	4	0	0	0	0	8	23
	DVP/WAR	11	12	3	2	3	3	5	0	0	0	0	1	40
STATE	10-27	92	91	61	27	77	76	131	133	109	119	63	132	1111
	10-28	63	70	37	29	28	46	97	102	78	53	26	53	682
	III & CIB	33	21	24	17	44	21	30	32	35	17	28	35	337
	OTHER	3	1	2	4			4	10	8	3	4	5	57
	DVP/WAR	19	34	16	9	10	20	45	40	23	21	6	12	255
DNR	10-27	0	0	0	0	1	4	9	0	0	1	0	0	15
	10-28	2	1	0	0	3	0	2	0	3	0	2	0	13
	III & CIB	0	0	0	0	0	0	0	0	0	0	0	0	C
	OTHER	0	0	0	0	0	0	1	0	0	0	0	0	1
	DVP/WAR	0	0	1	0	0	0	1	0	0	1	0	0	3
PROSECUTOR	10-27	3	0	0	0	0	0	0	0	6	1	1	3	14
	10-28	0	0	0	0	0	0	0	0	0	0	0	0	C
	III & CIB	8	11	4	3	3	3	11	8	13	4	27	20	115
	OTHER	6	0	0	0	5	0	0	0	0	0	0	0	11
	DVP/WAR	0	0	0	0	0	0	0	0	0	0	0	0	C
CAMPUS	10-27	8	9	1	0	0	0	0	2	0	2		0	22
	10-28	88	12	2	1	1	6	1	1	1	1	52	1	167
	III & CIB	10	4	0	0	0	0	0	0	0	0	0	0	14
	OTHER	0	0	0	0	0	1	0	0	0	0	0	0	1
	DVP/WAR	0	0	0	0	0	0	0	0	0	0	0	0	C
											Total ⁻	Transac	tions	5678